PDP File Upload Instructions

- 1. Go to www.ethics.la.gov
- 2. Hover over Campaign Finance, Leaders Software and then click on LEADERS.



3. Click on Leaders PDP Web-based LaLoad and LaPrint

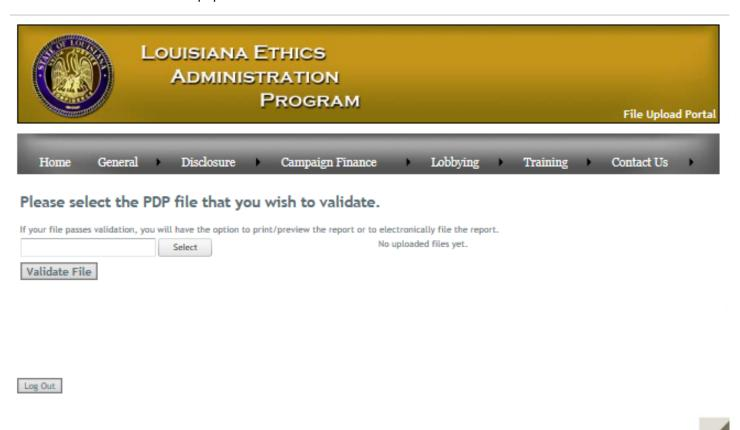


4. Login to Leaders PDP File Validation Tool

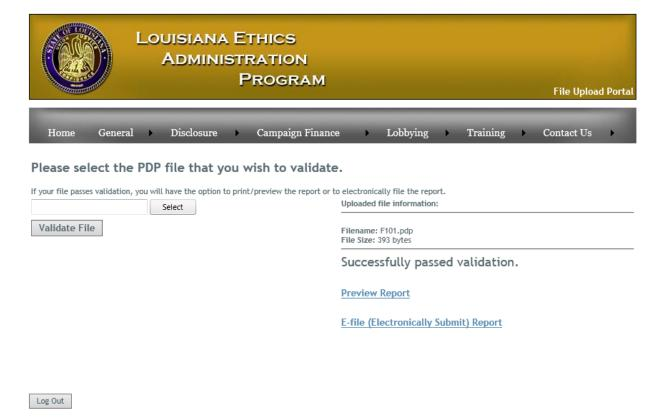
Leaders PDP File Validation Tool

Username:	
Password:	
	Log In

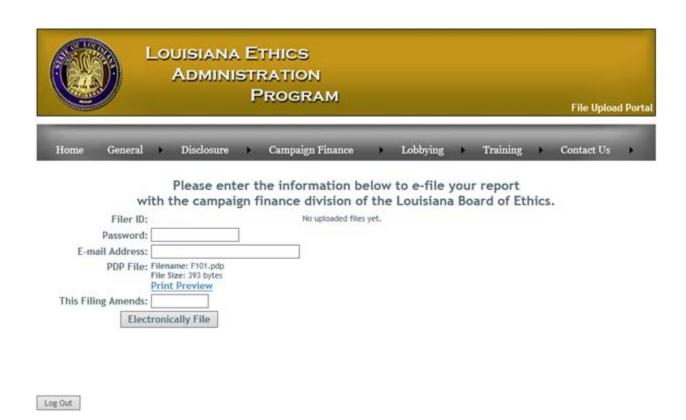
5. Click Select to find the .pdp file



6. Click Validate the file



- 7. Once Successfully passed validation
- 8. Click E- File Report



9. Enter password and e-mail address(if applicable, enter this filing Amends)



Log Out

10. Click Electronically File if everything is done properly you will see Accepted